

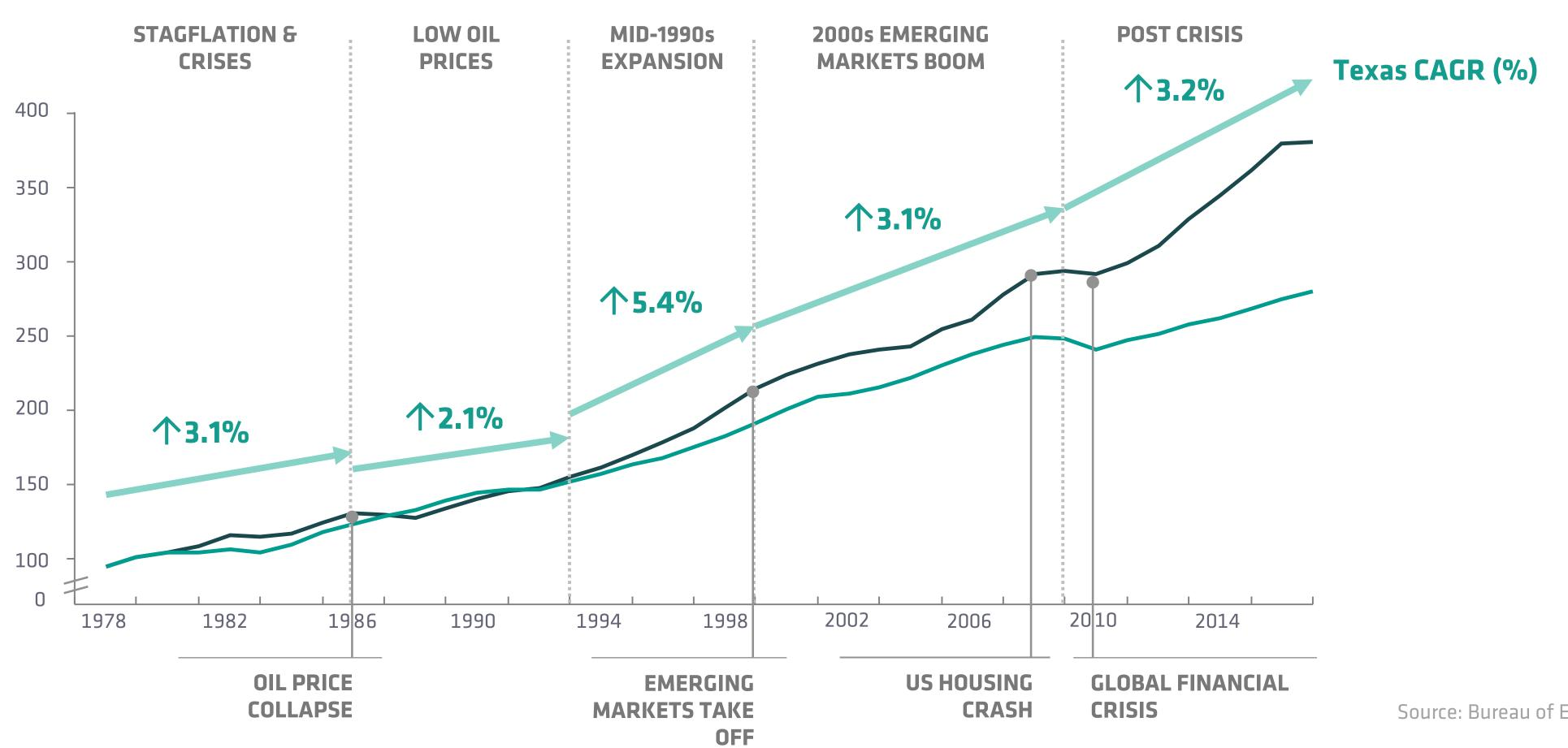
# Ensuring prosperity through our Bicentennial

**Since its birth in 1836,** Texas has fostered a culture of bold, creative, and enduring people who have seized the opportunities this special land offers... to build lives, communities, and an economic engine that powers prosperity.

## Texas Prosperity

Texas has outperformed the US economy for the last quarter century.

#### Real GDP in Texas and the US, Index 100 = 1977



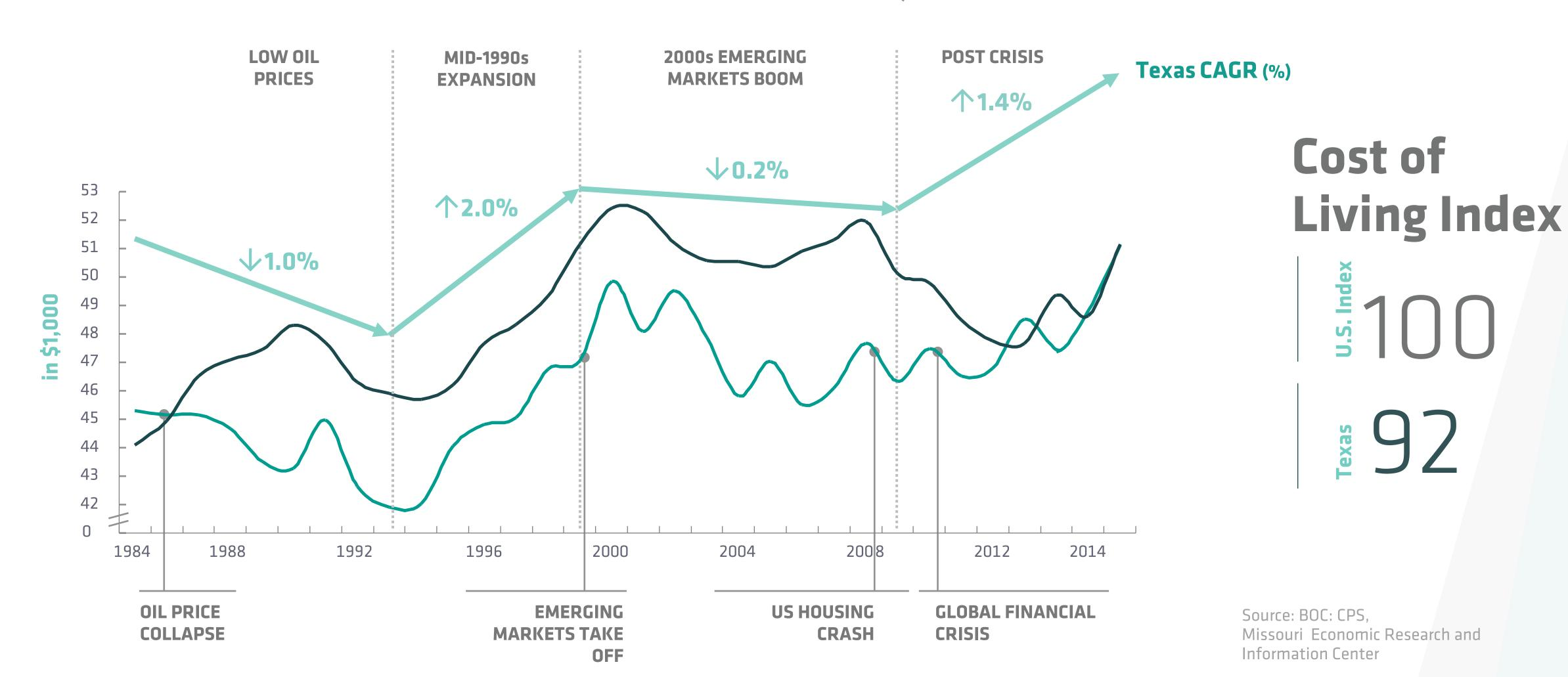




## Texas Prosperity

Individual Texans and their families have benefited from rising wages and a low cost of living.

### Real Household Median Incomes in Texas and the US, 1984-2015

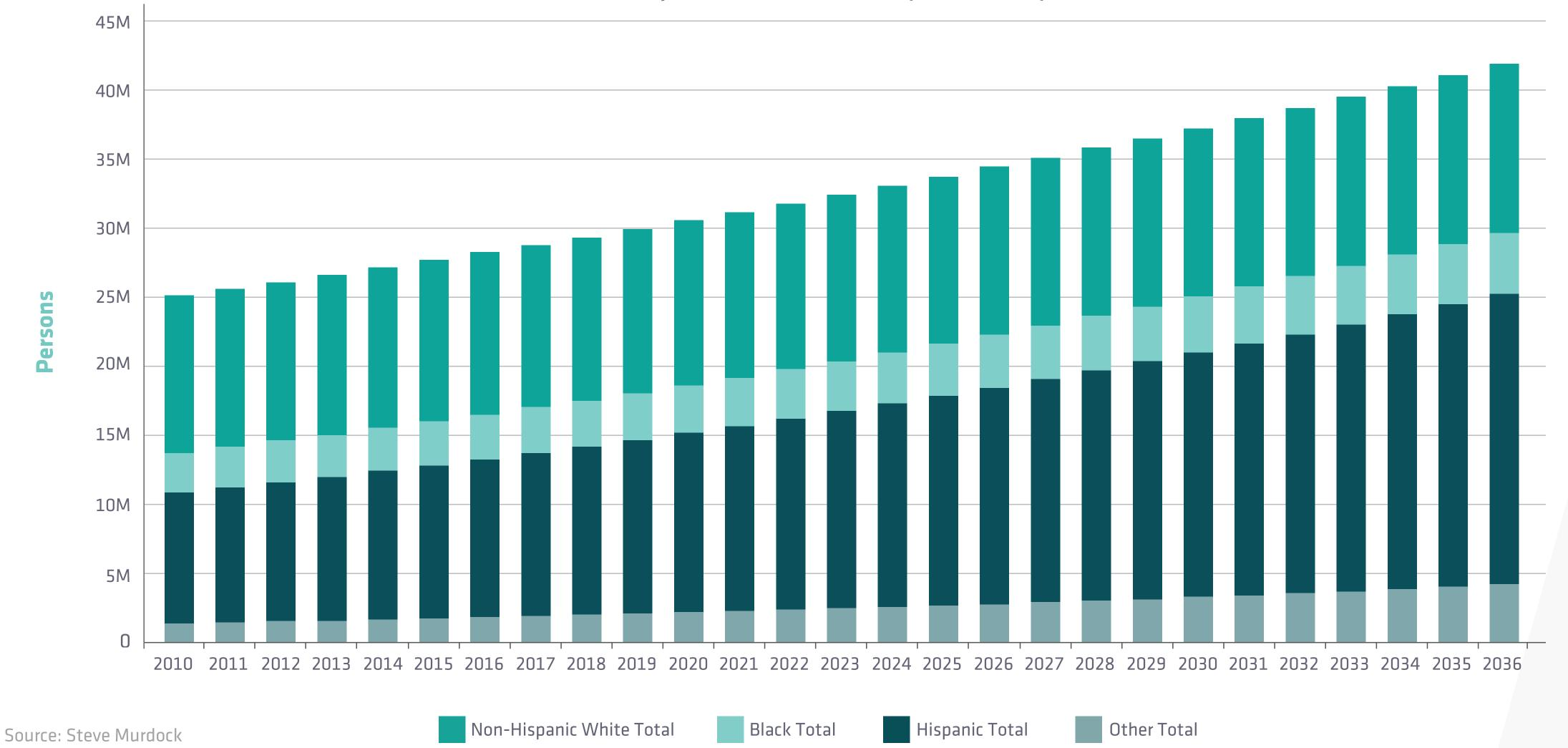




## Significant population growth and demographic shifts will occur over next two decades,

THE CASE FOR ACTION

Population Growth by Ethnicity





# Significant population growth and demographic shifts will occur over next two decades, necessitating substantial job creation.

THE CASE FOR ACTION

Must add **4.5 - 7.8 million new jobs** by 2036 to maintain today's rate of 3.4% unemployment

Roughly the equivalent of the number of jobs in DFW & Houston metro areas today





### THE CASE FOR ACTION

## Yet the current talent pipeline is insufficient,



70%

of jobs will require a certificate or 2- or 4- year degree

23%

of Texas students earn a certificate or 2- or 4- year degree



## Yet the current talent pipeline is insufficient, and educational outcomes are slipping.

THE CASE FOR ACTION

## State Rankings On National Assessment Of Educational Progress (NAEP)

Grade/Subject	Texas' US Rank 2015	Texas' US Rank 2017	Change in Ranking
4 <sup>TH</sup> READING	40 <sup>th</sup>	46 <sup>th</sup>	<b>↓</b> 6
4 <sup>TH</sup> MATH	11 <sup>th</sup>	19 <sup>th</sup>	↓ 8
8 <sup>TH</sup> READING	39 <sup>th</sup>	<b>41</b> <sup>st</sup>	<b>J</b> 2
8 <sup>TH</sup> MATH	23 <sup>rd</sup>	24 <sup>th</sup>	<b>↓</b> 1

## Quality Counts Report State Rankings

Category	Texas' US Rank 2018	
Overall	<b>41</b> <sup>st</sup>	
K-12 Achievement	29 <sup>th</sup>	
Chance for Success	42 <sup>nd</sup>	
School Finance	<b>41</b> st	



# **Healthcare** costs are rising, crowding out investments in other priorities.

THE CASE FOR ACTION

Growth in health and human services (HHS) costs will outpace tax base growth going forward...

\$49B

in total state HHS spend **6**%

annual healthcare spend increase 7%

growth of tax base (to fund costs)

while Texans struggle to access appropriate care,

50th in uninsured rate

45<sup>th</sup>

in primary care physicians per capita 200+

counties have mental health physician shortage

and poor outcomes persist.

40<sup>th</sup>

in obesity ranking

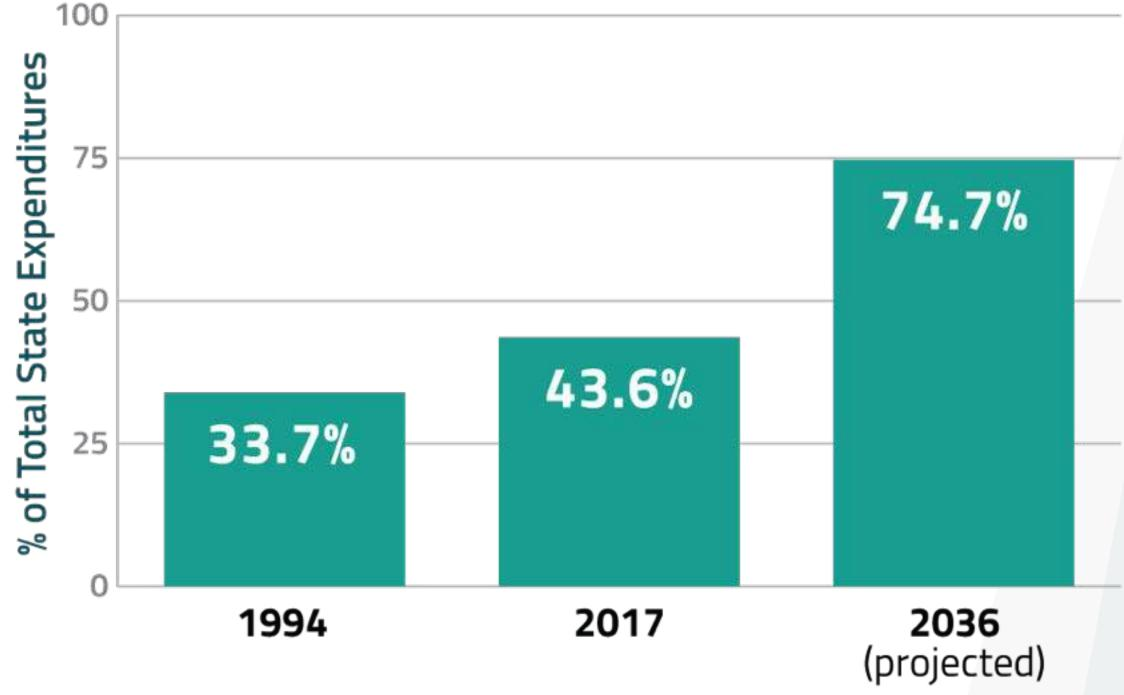
43rd

in maternal health outcomes

33rd

in mental health outcomes





Source: Texas Comptroller Data, America Health Ratings, 2016 Annual Report



# Transportation Infrastructure needs and costs are increasing while funding falls short.

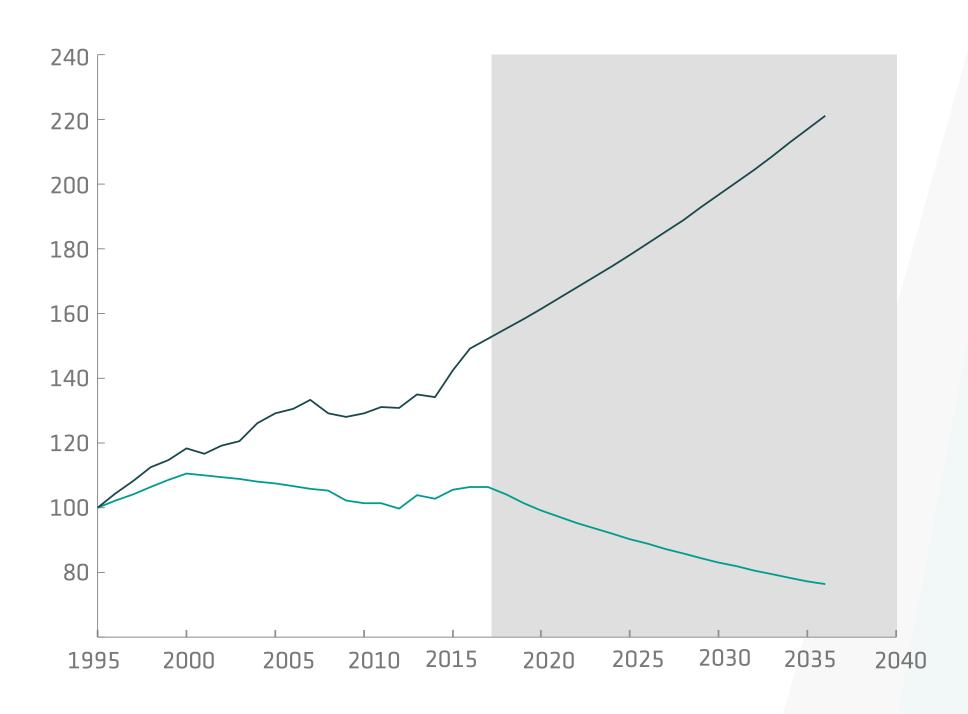
THE CASE FOR ACTION

Since 2000, congestion costs in Texas have risen 1.7% per year while falling in the US overall, reducing one of Texas's historical advantages

Cost of congestion per auto commuter by metro area (non-truck), USD (2014)<sup>1</sup>



Vehicle miles traveled and revenue from gas tax, (actuals through 2017, projected 2018-2036)





# State government must be equipped to perform well in an age of increasing scale and complexity.

THE CASE FOR ACTION

108 state contracts over \$100M totaling \$136B



The largest contract is more than \$16 BILLION



of state IT resources are dedicated to maintaining current systems

## Percent of State Agencies with Substantial Data Analytic Capabilities







Rather than yield the future to a course of events imposed from outside, we are confident that Texans will choose to rely on a great, long-standing asset: the determination to shape their own destinies.

### Preface, Texas 2000 Commission Report



## Setting a Long-Term Vision with the 2036 Strategic Plan

Focusing on 6 Pillars to influence policy at the state level

**Education & Workforce** 

**Health & Human Services** 

Infrastructure

**Natural Resources** 

Safety & Justice

**Government Performance** 



## Continuously Measuring Progress

Extract **business intelligence** from
state data

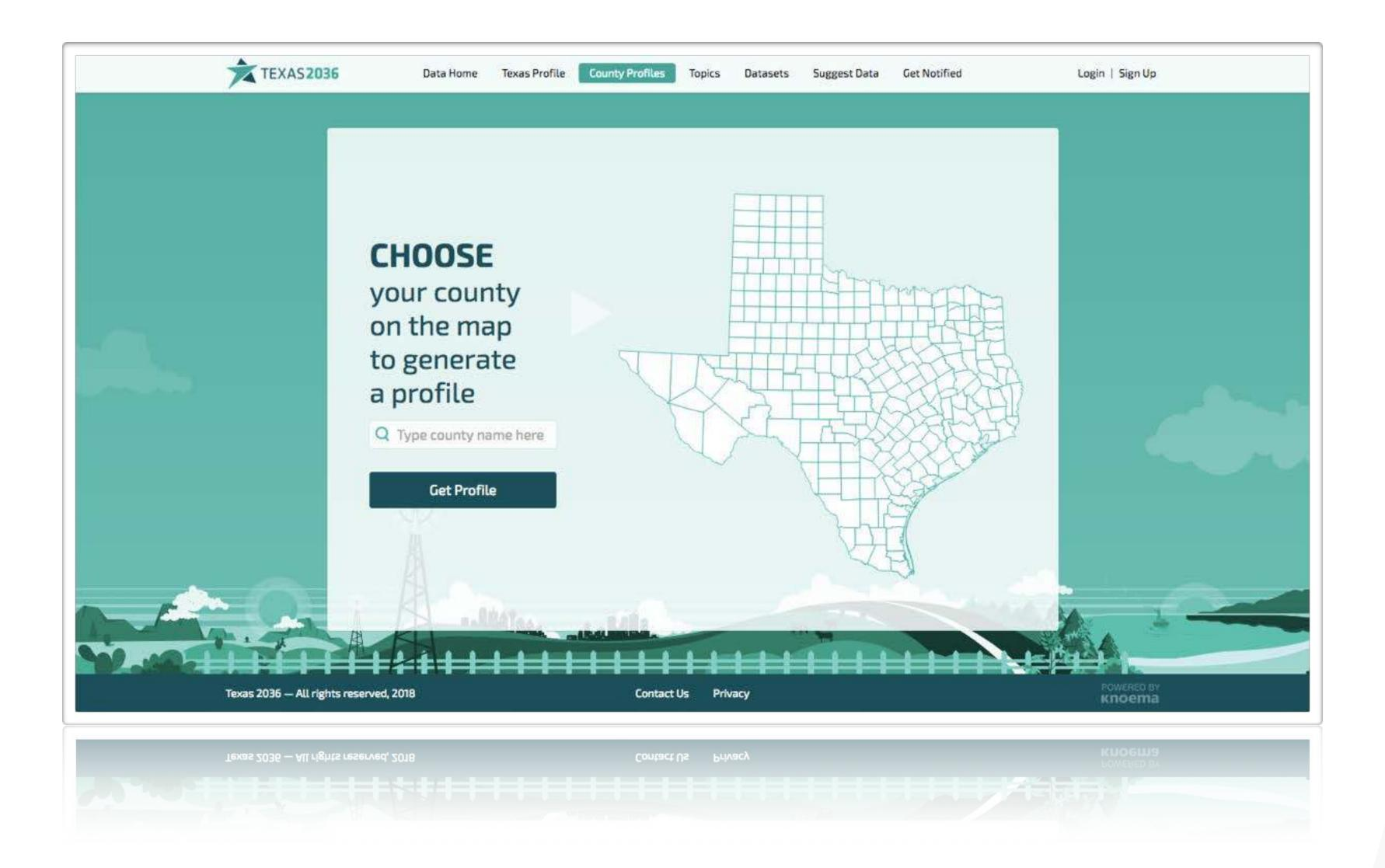
Use **insights** to shape policy

Monitor **performance indicators**through implementation
& adjust course



## Insights for Action: dataplatform.texas2036.org

A first-of-its-kind Texas data platform for informing policy- and decision-making







Our optimism is rooted in the belief that we can influence our future before trouble comes... creating the future for our children and grandchildren to live the Texas dream.







Out of the frontier experience, certainly, came much of the characteristic empirical, hard, non-ideological, & belligerent mentality.

T.R. Fehrenbach